


VEST STYLE&DESIGN MANUAL



MTM Design Manual Instructions

Customer Notic

- 1. The manual is used by business departments authorized by the platform; The business department can carry out the marketing promotion according to the market situation
- 2. The option to insert "\times " logo in the design manual is the default standard configuration in each design category
- 3. If the customer does not choose other personalized design options in the type design category, that is, default on behalf of the customer, and the default standard configuration option is permitted, we will design and manufacture according to the default standard configuration.
- ⁴ The design options in the same category in this design manual can only be selected, not repeated; Customers especially avoid contradictory or lack of logical design. For example, they choose "no pleated pants" and "pleat depth 3.2cm". They choose "no lining pants" and also choose " half front lining, pocketing is outside"
- 5. When customers place orders through the platform, the options that involve the default configuration do not have to be entered into the system, but only the personalized style design options
- 6 Personalized design options required by the customer as long as the manual is defined, the design code must be input. If the customer's personalized design cannot be met by hand, the application can be submitted to the platform. If the application is approved by the platform, the design code can be regularly classified, defined, summarized and published.
- We will constantly update the r&d and design options according to the market situation, and refine and improve the content of the existing design options according to the actual situation to make them clearer and update the versions regularly.
- 8 · The right to interpret the design manual belongs to RCMTM
- 9. The customer has understood and accepted the above requirements before using this manual.

2018

Adjustment of the lapel or collar

V-40E1 Lapel or collar length lengthen 1cm V-40E2 Lapel or collar length lengthen 2cm V-40E3 Lapel or collar length reduces 1cm V-40E4 Lapel or collar length reduces 2cm

Collar customer appointed

V-465V Collar customer appointed-V-465J Collar use front panel fabric of the jacket

V-4225 Satin Collar

Lapel using fabric style

V-465Q Lapel using customer appointed fabric-V-465U Collar, front edge use 0.5cm satin welt V-4653 Customer appoint piping on collar and front edge-V-4654 Collar, front edge use 1.2cm customer oppointed fabric welt-

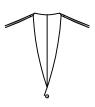
System code

V-4A00 No system order

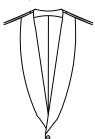
Style number

V-49Y1 Customer appointed style number-

Collar Style



V-4000 shape,no collar



V-4002 Shawl lapel with collar band

V-4006

Peak lapel no

collar band



U shape,no collar



V-4004 Notch lapel,no collar band



V-4007 Peak lapel with collar band



Shawl lapel,no collar band



V-4005 Notch lapel with collar band



V-4011 Semi-Notch lapel,no collar band



V-4012 Semi-Notch lapel with collar band



V-4015 Rounded notch lapel,no collar band



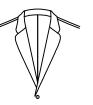
V-4016 Rounded nocth laple adding stand collar



V-4014 Semi-peak lapel with collar band



V-4017 Notch lapel rounded collar point no collar band



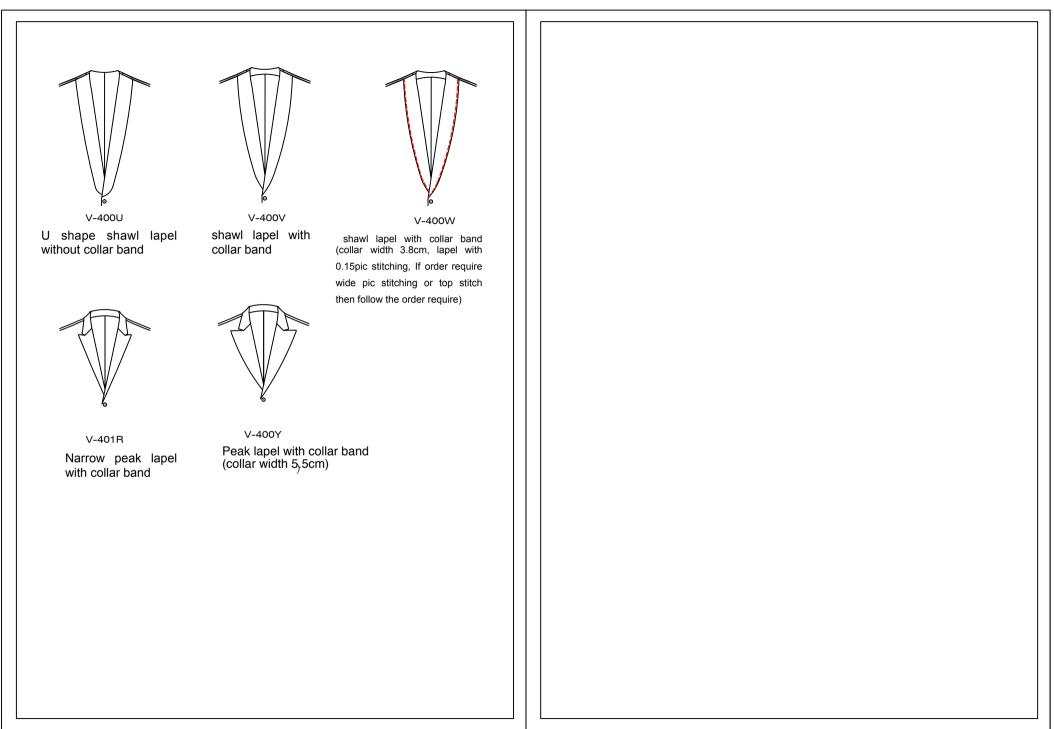
V-4018 Rounded notch lapel rounded collar



V-4019 Notch lapel round collar point no collar band



V-4020 Rounded notch lapel rounded collar



Lapel buttonhole position



V-4541 Left lapel sham buttonhole



V-4542

Right lapel sham buttonhole (no left lapel sham buttonhole)



V-4543
Right & Left lapel sham buttonhole



V-4544

△ No lapel sham buttonhole



V-4545 Left two lapel sham buttonholes



V-4546
Right two lapel sham buttonholes (no left lapel sham buttonhole)



V-455L
Right & Left two lapel sham buttonhole



V-4549 Left three, right two lapel sham buttonholes

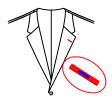


V-4550 Left three lapel sham buttonholes



V-455G Left four lapel sham buttonholes

Buttonhole style



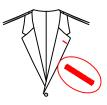
V-455K
Real straight with 0.5cm lapel buttonhole



V-4551 Normal straight lapel buttonhole



V-4552 Normal round point lapel buttonhole



V-4553 Functional straight lapel buttonhole



V-4554

Real round point lapel sham buttonhole



V-4556

Real straight lapel sham buttonhole with hand stitching



V-4557
Real round lapel sham buttonhole with hand stitching



V-455B

Customer appointed fabric for double besom lapel buttonhole-

Top collar use fabric



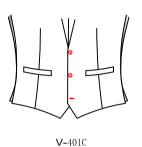
V-4225 Top collar use satin

Lapel ingredient style

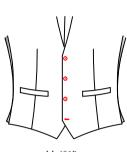


V-4236 Satin lapel

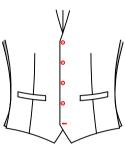




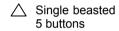
Single breastd 3 buttons

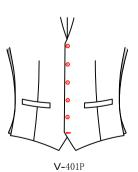


V-401D Single breasted 4 buttons

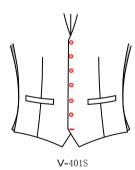


V-401G

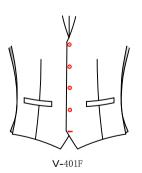




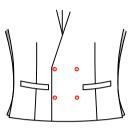
Single breasted 6 buttons



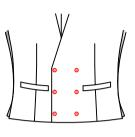
Single breasted 7 buttons



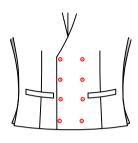
Single breasted 5 buttons(use the pattern of single breasted 7 buttons)



V-401M Double breasted 4 buttons with 2 fasten

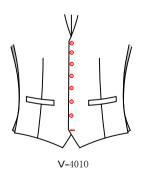


V-401K Double breasted 6 buttons with 3 fasten



V-401L

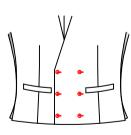
Double breasted 8 buttons with 4 fasten



Single breasted 8 buttons



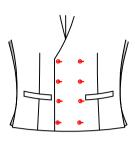
Double breasted 10 buttons with 5 fasten



Double breasted 6 buttons with 3 fasten,) two rows buttonhole on left side, two rows

V-401N

button on right side



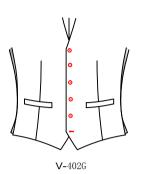
Double breasted 8 buttons with 4 fasten (two rows buttonhole on left side, two rows

button on right side)

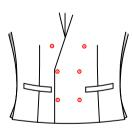
V-4029



Double breasted 5 buttons with 3 fasten(V style), same buttonhole same level

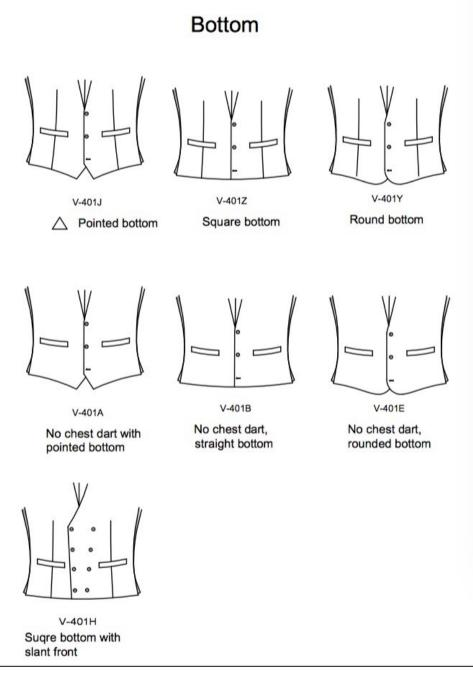


single breasted 6 buttons using 5 buttons patten

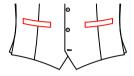


V-4031

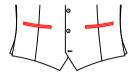
Double breasted 6 buttons with 2 fasten



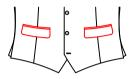
Lower pocket style



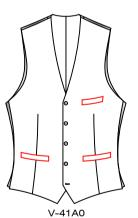
V-4300 △Welt pocket



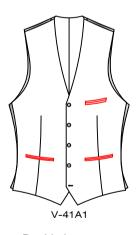
V-4301 Double besom pokcets



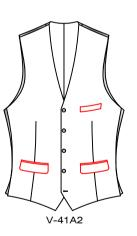
V-4302 Double besom with flap pockets



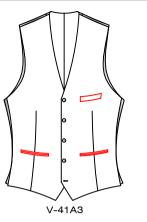
Welt lower pocket+ left welt breast pocket



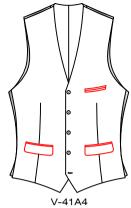
Double besom lower pocket+left double besom breast pocket



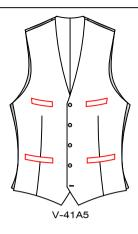
Double besom lower pocket with flap+left welt chest pocke



Double besom lower pocket+left welt breast pocket



Double besom lower pocket with flap+left double besom breast pocket



Welt lower pocket+ welt breast pockets



Double besom lower pocket+left&right double besom breast pocket



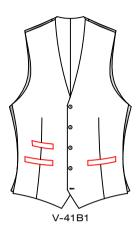
Double besom lower pocket with flap+welt breast pockets




Double besom lower pocket +welt breast pockets



Double besom lower pocket with flap+left&right double besom breast pocket



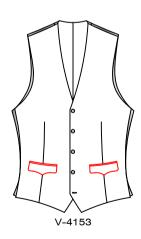
Welt lower pocket& breast pocket



No lower pocket



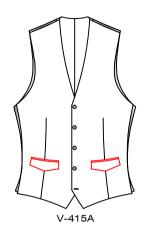
Double besom lower pocket with simi-pointed flap



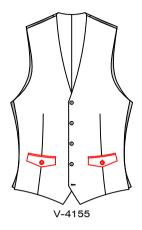
Double besom lower pocket with pointed flap



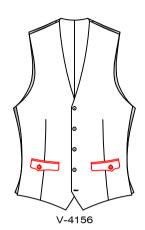
Double besom lower pocket with button & buttonhole on flap



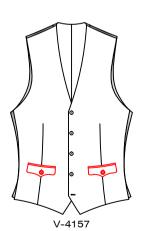
Double besom lower pocket with diamond flap



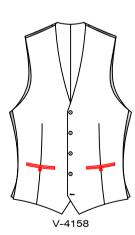
Double besom lower pocket with diamond flap, button&buttonhole



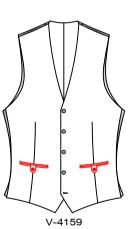
Double besom lower pocket with semi pointed flap,button&buttonhole



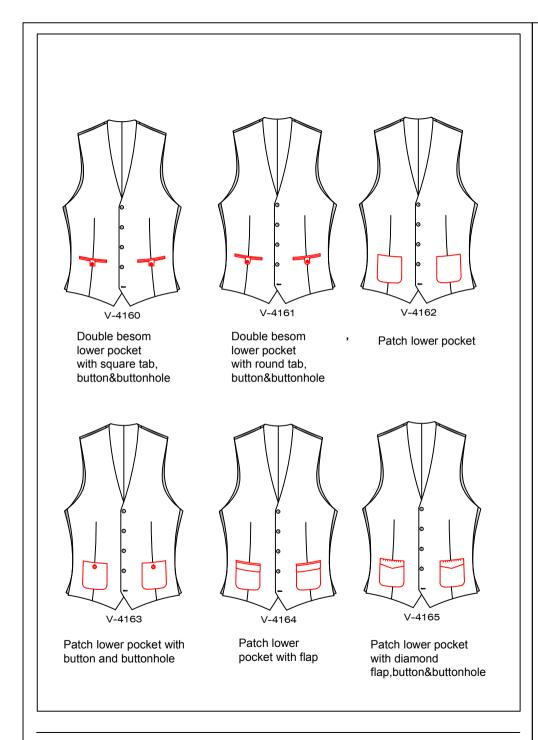
Double besom lower pocket with semi pointed flap,button&buttonhole

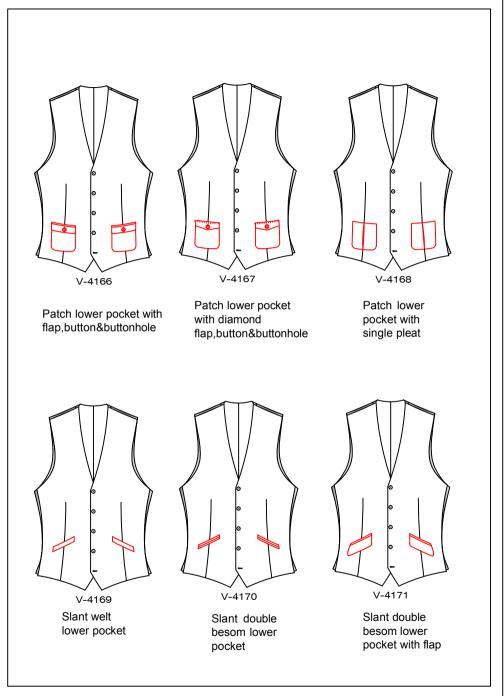


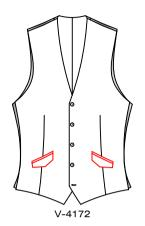
Double besom lower pocket with loop&button



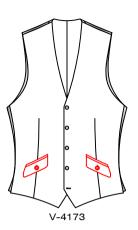
Double besom lower pocket with loop&button



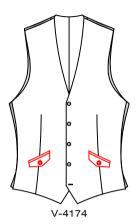




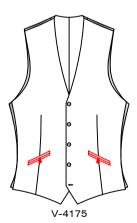
Slant double besom lower pocket with flap



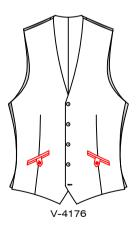
Slant double besom lower pocket with falp,button&buttonhole



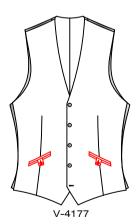
Slant double besom lower pocket with diamon flap, button&buttonholes



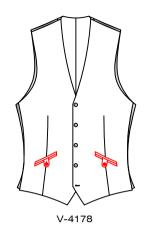
Slant double besom lower pocket with loop&button

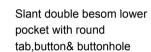


Slant double besom lower pocket with pointed tab,button&buttonhole



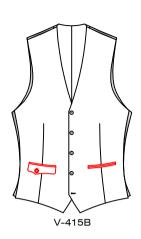
Slant double besom lower pocket with square tab, button&buttonhole



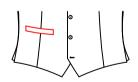




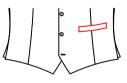
Welt(1.0cm width) lower pocket



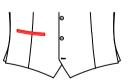
Left double besom lower pocket,right lower pocket with half pointed flap, button&buttonhole



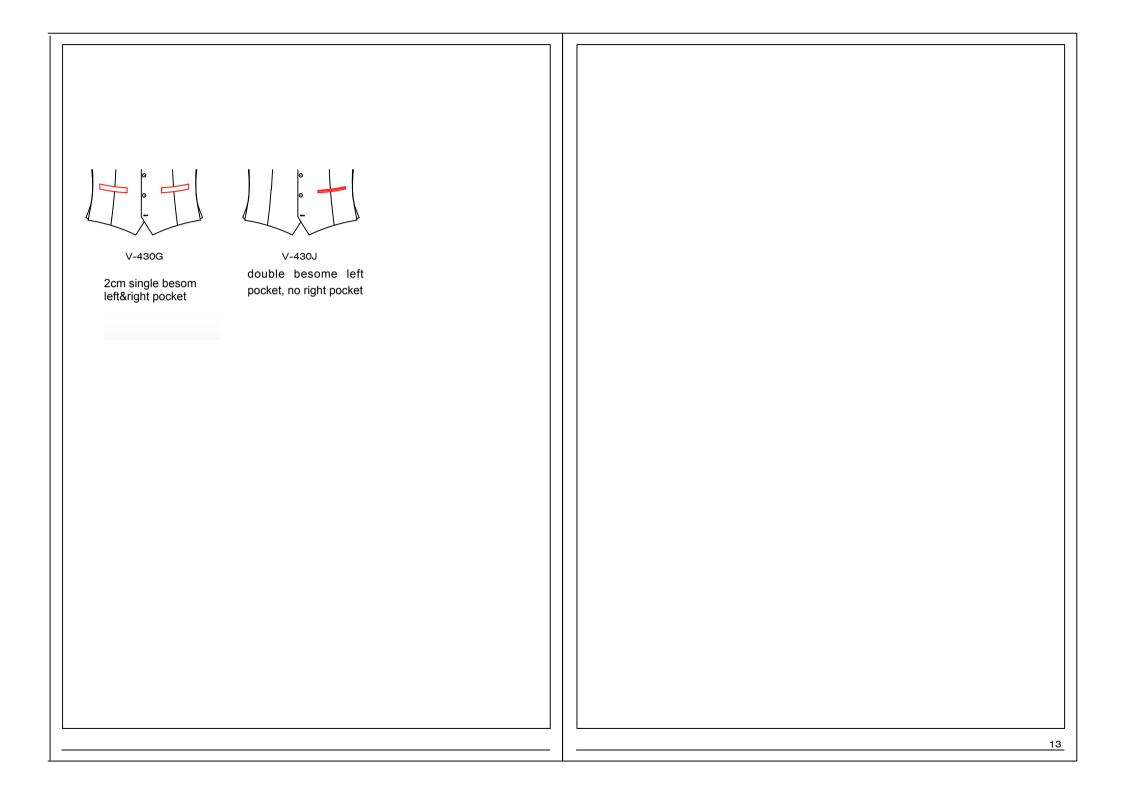
V-430D Right single besom lower pocket, no left pocket



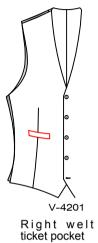
V-430E Left single besom lower pocket, no right pocket

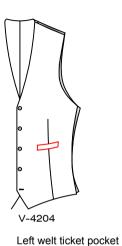


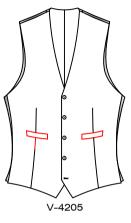
V-430F double besom right pocket, no left pocket





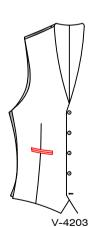






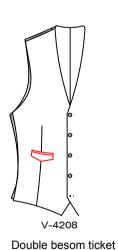


ticket pocket



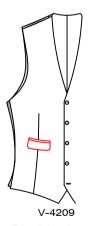
Double besom

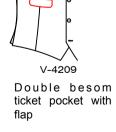
ticket pocket

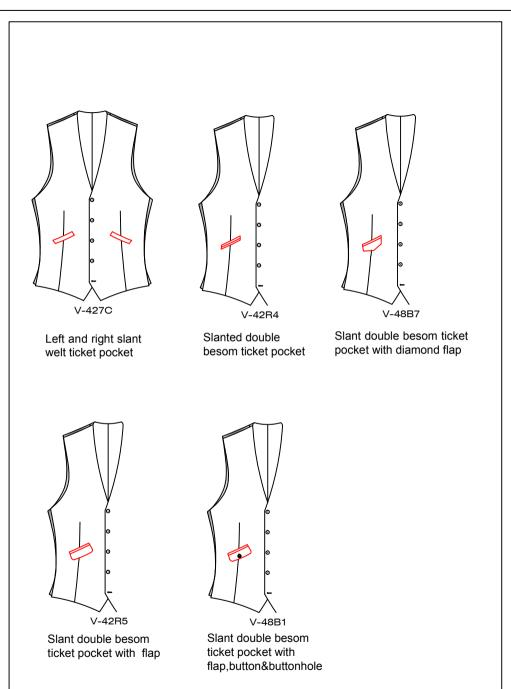


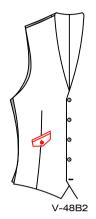
pocket with

diamond flap

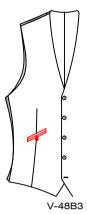




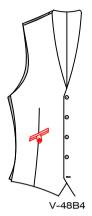




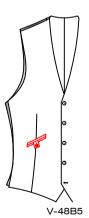
Slant double besom ticket pocket with diamond flap,button&buttonhole



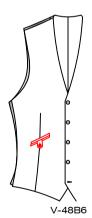
Slant double besom ticket pocket with loop and button.



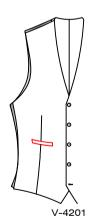
Slant double besom ticket pocket with pointed tab with button and button hole



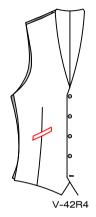
Slant double besom ticket pocket with square tab with button and button hole



Slant double besom ticket pocket with round tab with button and button hole



Besom ticket pocket



Slanted double besom ticket pocket



Left double besom ticket pocket

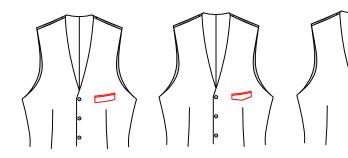
Chest pocket style



V-4110 Left ship breast pocket

V-4111 Left single besom breast pocket

V-4112 Left double besom breast pocket



V-4113
Left double besom breast pocket with flap

V-4114 Left double besom breast pocket with diamond flap

V-4115 Left double besom breast pocket with semi-pointed flap



V-4116 Left double besom breast pocket with pointed flap



V-4117 Left double besom breast pocket with normal flap, button&buttonhole



V-4118 Left double besom breast pocket with diamond flap, button&buttonhole



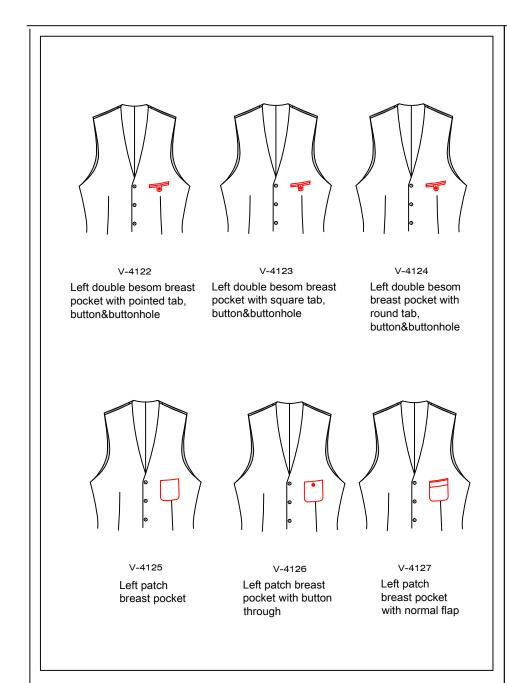
V-4119 Left double besom breast pocket with semi-pointed flap, button&buttonhole

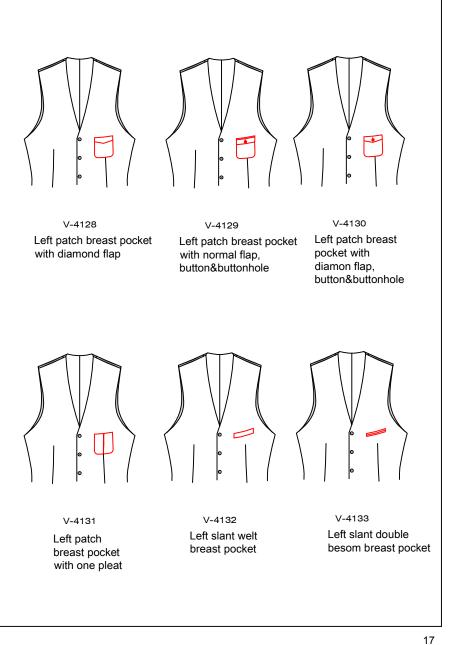


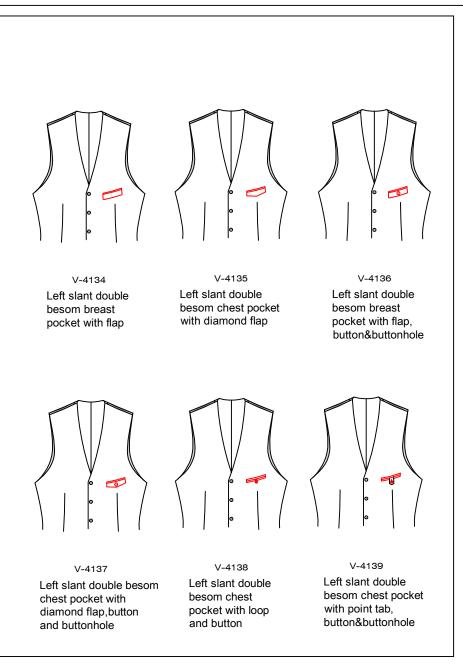
V-4120 Left double besom breast pocket with pointed flap, button&buttonhole

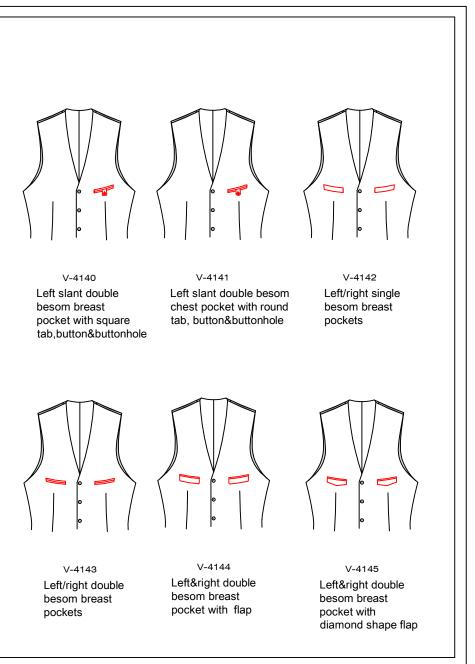


V-4121 Left double besom breast pocket with loop and button









Breast pocket style





V-4146 Left and right double besom breast pocket with semi-pointed flap

V-4147 Left and right double besom breast pocket with pointed flap

V-4148 Left&right double besom breast pocket with flap button&buttonhole



V-4149 Left&right double besom breast pocket with diamond flap,button&buttonhole



V-4150 Left and right double besom breast pockets with semi-pointed flap pocket, button&buttonhole



V-4180
Left&right double
besom breast
pocket with pointed
flap,button&buttonhole



V-4181 Left and right double besom breast pockets with loop and button



V-4182 Left&right double besom breast pocket with pointed tab,button&buttonhole



V-4183 Left and right double besom breast pockets with square tab, button&buttonhole



V-4184
Left and right double besom breast pockets with round tab, button&buttonhole



V-4185 Left and right patch breast pocket



V-4186
Left and right patch breast pocket with button&buttonhole







V-4187 Left and right patch breast pocket with flap

V-4188
Left and right patch breast pocket with diamond flap

V-4189

Left and right patch breast pocket with flap, button and buttonhole



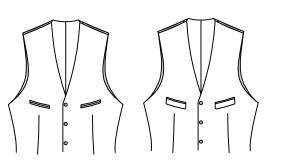




V-4190 Left&right patch breast pocket with diamond flap,button&buttonhole

V-4191 Left and right patch breast pocket with one pleat

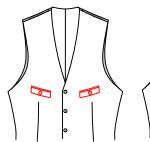
V-4192 Left&right slant single besom breast pocket

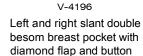


V-4193 Left&right slant double besom breast pocket

V-4194 Left&right slant double besom breast pocket with flap

V-4195 Left and right slant double besom breast pocket with diamond shape flap







V-4197 Left and right slant double besom breast pocket with diamond flap and button



V-4198

Left and right slant double besom breast pocket with tap and button

V-4199 Left and right slant double besom breast pocket with pointed flap & button



V-4281 Left and right slant double besom breast pocket with square tab and button



V-4282 Left&right slant double besom breast pocket with round tab.button&buttonhole



V-4179
Welt left breast
pocket (welt width:1.0CM)



V-411A welt right breast pocket



V-41CF left double besom pen chest pocket, right double besom chest pocket. not in same line

Chest pocket style

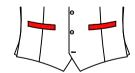


V-41C1
Left double besom pen pocket



V-41C2 Left welt chest pen pocket

Pocket besom style



V-4237 Pocket besom with satin

V-4234 Customer appoint fabric for pocket besom and inside besom-

Low pocket besom using fabrics







V-41U5 Chest side seam with satin 1.0cm

V-41U1 Low pocket besom using customer appointed fabrics-

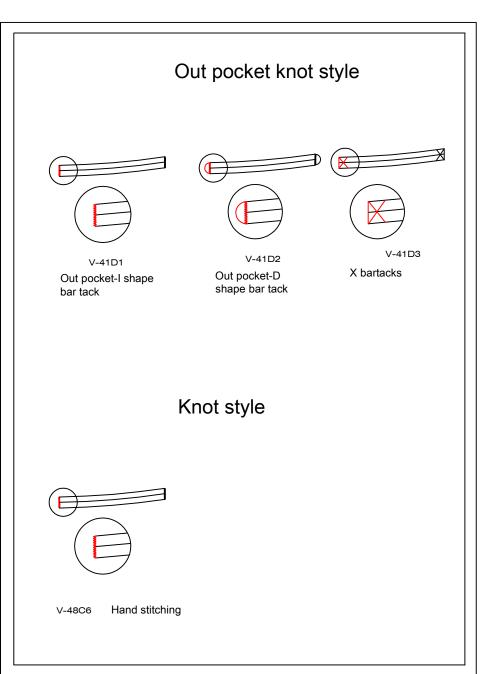
V-41U3 Out below pocket seam thread and bottom fabrics appointed by customers-

V-41U2 Chest pocket hem using customer appointed fabrics-

V-41U4 Chest pocket besom and bottom fabric customer appointed

Pocket fixation style

V-41V1 No seal stich on out pocket



Pocket buttonhole thread style

V-41E1 Appointed pocket buttonhole thread-

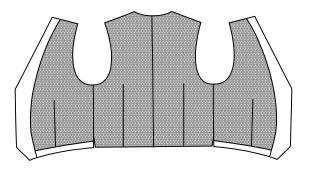
★ Satin ingredients

V-4251 Using twill satin-V-4252 Using plain satin-V-425L Customer appointed satin

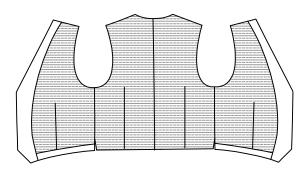
Back strap width

V-42D1 Back strap width 2.5cm V-42D2 Back strap width 3.0cm

Inner part materials style



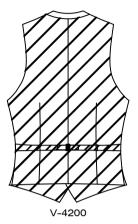
△ V-4711 Match the body fabric




V-4714 Customer appointed inner part materials-

V-4715 Inner using the reversed side of customer appointed fabrics

Back style



with strap



Standard without belt



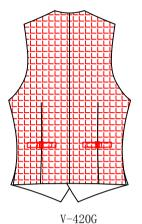
Back belt with adjust buckle, belt on seam, cutting on middle



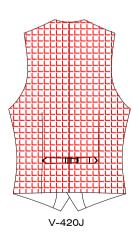
Back darts with adjust tabs (width3cm), tab with buttons and buttonholes(the space of buttons is 2.5CM)



Back side with adjust tabs (width3cm),tab with buttons and buttonholes(the space of buttons is 3CM)



Back dart left with adjust buckle



Back darts with adjust bukle,fasten by 0.15cm pic stitching, 2.5cm

Back use fabric style

V-4212 Back out side of customer appointed linings

V-4213 Back use fabric-customer appoited

△ V-4210 Back use fabric- color match Inner Material

V-4211 Back use fabric

Back lining using fabric style

V-42A2 Back linning use fabric

V-42A3 Back lining using customer appointed fabrics-

V-42A4 Back lining using customer appointed lining material-

Back belt use fabric style

V-42B2 Back belt use fabric

V-42B3 Back strap using customer appointed linning

V-42B4 Back strap using customer appointed fabric

V-42B5 Back belt using the reversed side of the customer appointed linning-

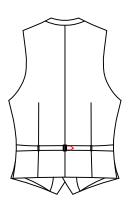
Back strap adjust the pliers

V-42C1 With back strap-

Lining color

V-421A Lining color-


Back strap shape



V-42D5

Back strap with point extension

Tuxedo



formal tuxedo(satin pocket seam,button wrapping,satin lapel if vest with lapel)

Satin position



top collar use satin

绸缎位置2



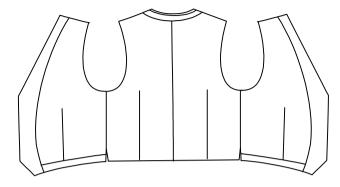
satin lapel

绸缎位置3

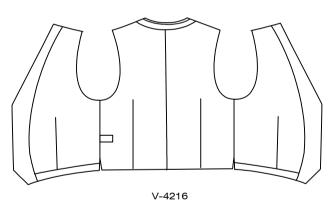


Pocket besom with satin

Washing label location



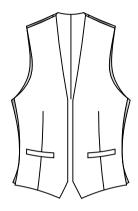
V-4215 No washing label



△ Washing label on right sideseam

landmark label location

Placket front shape sewing



Not sew button and buttonhole deliver the button, thread with garment

V-423A

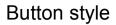


V-423B

Based on the front buttons, if it is the sharp bottom, left seam with buttonhole,right seam with decorating button

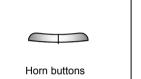
V-423C Not sew button and deliver the button, thread with garment V-4901 Right placket panel above left side V-4902 Right panel above left side ,left panel above right side

Shape sewing V-4643 V-4644 V-4645 ____ "=" shape sewing "+" shape sewing Claw sewing V-4646 Square sewing Button/buttonhole style V-4649 Manual button/buttonhole

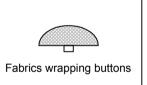




X V-4239



V-4721



V-4270



V-4720



V-4722

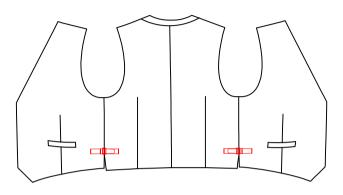


Fabric covered button using customer appoointed fabric

V-4271

V-4240 Buttons-

Back belt Adjust the plier

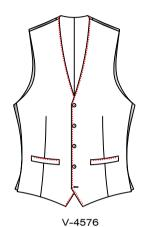


V-42C5 On both sides of the waist add appoint adjust plier-

Outside top stitch



0.15cm narrow pick stitch on front,collar and pocket



0.6cm pick stitch on front, collar and pocket



0.6cm width wide skip pick stich on collar and lapel



Collar&lapel 0.15cm top stitch



V-4573
Collar&lapel 0.15cm pick stitch



V-4574

0.15cm narrow skip pick stitch on collar and lapel



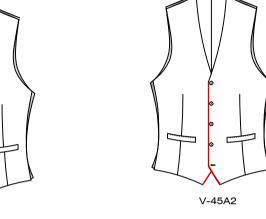
0.6cm wide top stitch on collar and lapel



0.6cm wide pick stitch on collar and lapel



0.6cm wide pic stich on collar,lapel and big stitch



0.15cm pic stitch on front edge



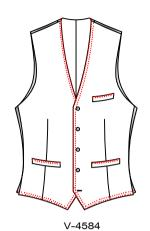
0.15cm wide pic stich on collar,lapel and big stitch



Front(include lapel) till bottom side seam, front collar mouth, pocket(or pocket flap) 0.15cm pic stitch



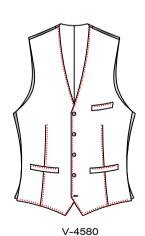
Front(include lapel) till bottom chart seam, front collar mouth, pocket(or pocket flap) 0.15cm pic stitch



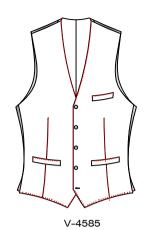
前门(包括驳头)至下摆侧缝处,前后领口(或领子止口),口袋(或袋盖),胸口袋,胸省0.15*0.7双珠边



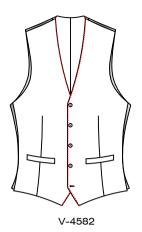
Front(including lapel), pocket(or flap) 0.6 wide out pick stitch, collar neckline (collar edges) has no pick stitch



0.6cm top stitch on front, collar and pocket

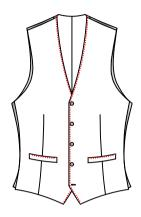


Front(include lapel) till bottom chart seam, front collar mouth, pocket(or pocket flap) ,chest pocket, chest dart 0.15cm pic stitch



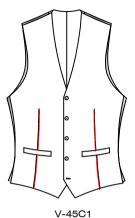
0.15cm pic stitch on front (including lapeo), front collar opening(or collar edge).

Manual out pick stitch

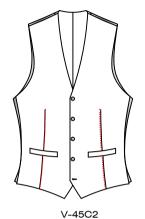


V-48U9 Manual out pick stitch

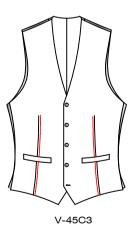
Chest dart use pick stitch style



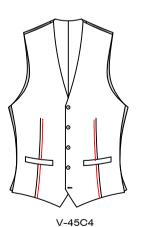
Chest dart use 0.15width narrow pick stitch



Chest dart use 0.15 width skip wide pick stitch



Chest dart use 0.6 width pick stitch



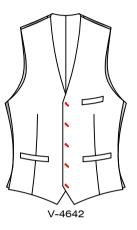
Chest dart with 0.8 width outside pick stitch

Side vents style



No vents

Button hole style



Slant button hole

Ourside pic stitching color

V-4579 Customer request special outside pic stitching color

Back belt pic stitch style

V-4591 Back belt 0.15cm pic stitch V-4592 Back belt 0.6cm pic stitch

Pic stitch for back strap

V-4595 Back belt pic stitch colour-

Brand label pinning style

V-48C2 Plain stitched Brand label V-48C1 Hand stitched Brand label

Swing tag location

V-4651 Customer appointed swing tag-

The fabric location

V-46B1 Top of the fabrics label in the same level of the left armhole, 3.0 cm from the flying face

V-46B2 Top of the fabrics label in the same level of the right armhole, 3.0 cm from the flying face

Embroidery location

V-46C1 Embroider in left lining:in the same level of the left armhole,3.0cm from the flying face-

V-46C2 Embroider in right lining:in the same level of the left armhole, 3.0cm from the flying face-

V-46C3 Brand lable 3cm under back collar band-

Customer's name brand

V-46D1 Top of the name label in the same level of the left armhole, 3.0 cm from the flying face

V-46D2 Top of the name label in the same level of the rightt armhole, 3.0 cm from the flying face-

Customer name embroidery location

Customer name embroidery in the left inside lining: top with same line with left armhole, 3cm to the facing Customer name embroidery in the right inside lining: top with same line with left armhole, 3cm to the facing Customer name in the brand label Customer name label

Return unspent fabric

V-46E1 Excess fabric return

Back length

V-46F1 Back length under the waist-

The fabric use requirement

V-46F5 Using the reversed side of customer appointed fabric-

Printing lining indredient

V-4675 Printing lining indredient on care label

V-48H4 Printing lining indredient on tag

V-48H5 Printing lining indredient on tag & care label-

Marking accessory ingredient

V-4695 Marking accessory ingredient on the care label-

V-48H7 Marking accessory ingredient on tag-

V-48H6 Marking accessory ingredient on tag & care label-

Hang tag with unit price

V-48D1 Hang tag with selling unit price-

Print suit size in tag, care label

V-48E1 Print suit size on the tag

V-48E2 Washing label with typing finished measurement size

V-48E3 Print suit size on the tag, care label

Drop display material information

V-48H1 The care label printing client's fabric ordre No. -

V-48M5 Hang tag with typing appointed fabrics No.-

V-48M6 Swing tags, washing label typing customer appointed fabric number-

Material information on drop

V-487Q Washing label with material ingredient-

V-48H3 Printing appointed fabric ingredient on hang tag-

V-48H2 Hang tag washing label with typing appointed material composition-

Placket front lock hole color

V-46A4 Last buttonhole of the front customer appointed thread-

Buttonholes' thread colour on front

△ V-464F Buttoning thread colour matching the buttonholes' colour

V-464D Custonmer appoint button thread color-

V-464E Button thread color match button color-

Welt style of the interfacing

V-4853 Customer appointed fabric of the interfacing welt-

Buttonhole color for the 1st front button

V-46M0 Customer appoint buttonhole color for the 1st front button-

Buttonhole color for the 2nd front button

V-49R1 Customer appoint buttonhole color for the 2nd front button-

Buttonhole color for the 3rd front button

V-49R2 Customer appoint buttonhole color for the 3rd front button-

Buttonhole color for the 4th front button

V-49R3 Customer appoint buttonhole color for the 4th front button-

Customer designate name label

V-46D5 Customer designate name label-

Accessory consignment

V-4953 25 square centimeter fabric sample to be delivered out with grament V-4954 Extra buttons and threads are put into specify envelope-

The fabric use requirement

V-4729 Horizontal stripe

Manual out pick stitch location

V-4892 Barcode label pick stitched to the middle of the right front part by both ends